



The multi-directional forklift designed for the safe, space saving and productive handling of long and bulky loads.

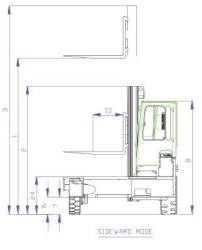




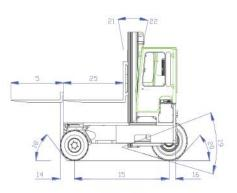
COMBi C-Series

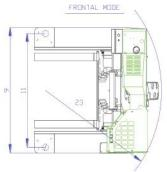
combilift.com

REF.	DESCRIPTION	C26,000
1a	Max. Lift Height	1611⁄2″
1b	Free Lift Height	0″
2	Height Mast Closed	136″
3	Max. Mast Raised	228¼″
4	Overall Length	1191⁄2″
5	Mast travel	65″
6	Ground Clearance Under Mast	12″
7	Ground Clearance to Center of Wheelbase	13″
8	Height Over Cab (Without worklights)	116¼″
9	Width	1281⁄2″
10	Outside Spread of Fork Arms	78¾″
11	Track Front	116″
12	Frame Opening	83″
13	Load Center Distance	24″
14	Overhang Front	18¼″
15	Wheelbase	971/2"
16	Overhang Back	8¼″
17	Length from Face of Fork	61"
18	Approach Angle	45°
19	Ramp Angle	29°
20	Departure Angle	45°
21	Forward Tilt	4°
22	Backward Tilt	8°
23	Minimum Outside Radius	1241⁄2″
24	Platform Height	381/2"
25	Platform Length	58³⁄4″
А	Capacity	26,000 lbs
В	Unladen Weight	33,000 lbs
С	Maximum Ground Speed	12 mph
D	Gradeability	15%
E	Kubota V3800 -TE Diesel / 4.3 ltr GM LPG	99 HP / 96 HP
F	Electrics	12 Volt
G	Fork Section	21⁄2" x 10" x 583⁄4"
Н	400 x 65 - 15 Front Tire	OD 321/2" / Width 123/4"
I	465 / 55 - 20 Rear Tire	OD 40" / Width 18"
J	Standard Color	Green & Gray
Κ	Suspension Seat	KAB Model 211









303 Concord Street, Greensboro, North Carolina 27406 **Toll free: 1-877-COMBI 56** Tel: 336-378-8884 info@combilift.com

combilift.com

European Patent No. 2167416; Brazilian Patent No. P10811954-6; Australian Patent No. 2008253242

Features Include:

- Rubber Mounted Half Open Cabin
- Multi-Directional Operation
- 3 Wheel Hydrostatic Drive
- Load Sensing Steering
- 4 Way Lever Positioning of Wheels
- Hydraulic Oil Cooler

Combilift has a policy of contin

Distributed by:

the right to alter specifications without prior notice. Specifications and/or dimensions may vary from those illustrated in some co

COMBi C26,000