

LIFTING INNOVATION

C55,000

The multi-directional forklift designed to handle heavy, long and awkward loads.

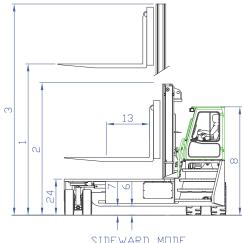




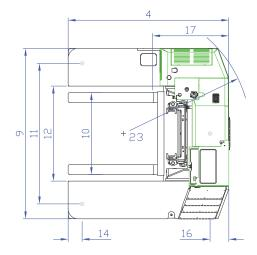


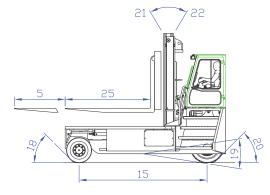


REF.	DESCRIPTION	C55,000
1a	Max. Lift Height	162″
1b	Freelift Height	0"
2	Height Mast Closed	163″
3	Max. (Mast raised)	246"
4	Overall Length	193"
5	Mast Travel	106"
6	Ground Clearance Under Mast	18"
7	Ground Clearance to Center of Wheelbase	10"
8	Height Over Cab (Without work lights)	130″
9	Width	205"
10	Outside Spread of Fork Arms	941/2"
11	Track Front	167"
12	Frame Opening	114"
13	Load Center Distance	48"
14	Overhang Front	201/2"
15	Wheelbase	1461/2"
16	Overhang Back	251/2"
17	Length From Face of Fork	901/2"
18	Approach Angle	45°
19	Ramp Angle	17°
20	Departure Angle	45°
21	Forward Tilt	4°
22	Backward Tilt	8°
23	Minimum Outside Radius	191″
24	Platform Height	451/2"
25	Platform Length	102"
Α	Capacity	55,000 lbs
В	Unladen Weight	86,000 lbs
С	Maximum Ground Speed	11 mph
D	Gradeability	10%
Е	John Deere Diesel Engine 6068HF	225 HP
F	Electrics	12 Volt
G	Fork Section	5" x 12" x 102"
Н	14.00 - 24 Rear Tire (Super Elastic) x2	OD 40" / Width 18"
I	355 / 65 - 15 Front Tire (Super Elastic) x2	OD 33" / Width 14"
J	Standard Color	Green & Gray
K	Suspension Seat	KAB Model 116



SIDEWARD MODE





FORWARD MODE

## Features Include:

- Hydraulic Mounted Cabin
- Multi-Directional Operation
- 4 Wheel Hydrostatic Drive
- +/- 6" Integrated Sideshift
- 4 Way Lever Positioning of Wheels
- **Load Sensing Steering**
- Hydraulic Oil Cooler

## Distributed by:

303 Concord Street Greensboro North Carolina 27406 Toll free: 1-877 COMBI 56

Tel: 336-378-8884 info@combilift.com

Combilify has a policy of continuous product development and reserves the right to alter specifications without prior notice. Specifications and/or dimensions may vary from those illustrated in some countries